



door styles + finishes

wood styles

door styles

What's your style? We make it simple to select from our impressive array of doors available in wood, melamine, mdf and acrylic. Choose a door first and the profile next. Arranged from plain to fancy, with partner drawer front options aside their standard, you'll find a beautiful mix of our value conscious Aurora along with the broad spectrum of Integra—making it easy to choose the right look for you!

- Available in Cherry, Maple, Oak, Rift and White Oak
- (B) Available in Alder, Cherry, Maple, Oak and Rift
- © Available in Alder, Cherry, Maple and Rift
- Available in Alder, Cherry, Maple and Oak
- Available in Alder, Cherry and Maple
- F Available in Cherry, Maple and Oak
- Available in Cherry, Maple and Rift
- (H) Available in Cherry and Maple
- Available in Maple and Oak
- Available in Bamboo and White Oak
- Available in Rift
- * Available Drawer Front Option



alder finishes

STANDARD FINISHES

espresso

PREMIUM GLAZES 1






thunder





winter







PREMIUM FINISHES

Not available on Lockhart



charcoal

cherry finishes

STANDARD FINISHES







tuscan



winter





espresso















tuscan mocha glaze tuscan black glaze







winter black glaze

PREMIUM FINISHES

thunder black glaze

russet mocha glaze

cappuccino black glaze



charcoal

Not available on Lockhart and Summit

maple finishes

STANDARD FINISHES




★ Integra door styles only

winter pewter glaze


- Not available on Summit & Lockhart
- 2 Not available on Napoli & Sapri
- 3 Not available on Napoli & Summit & Lockhart
- 4 Not available on Napoli, Sapri & Summit & Lockhart

winter black glaze



oak + rift finishes

STANDARD FINISHES



PREMIUM FINISHES





- ★ Integra door styles only
- Only available on Rift door styles

white oak finishes

STANDARD FINISHES









PREMIUM FINISHES



charcoal

bamboo finishes

STANDARD FINISHES









PREMIUM FINISHES

charcoal



helping save the environment


At Kitchen Craft, we strive to offer the world's most beautiful and quality-built cabinetry at a minimum impact for a better quality of life. To maintain this for today and future generations, Kitchen Craft has achieved certification in the Kitchen Cabinet Manufacturers Association's (KCMA) Environmental Stewardship Program. This ensures our product meets the lowest emission standards for better indoor air quality, employs the use of 100% recycled materials, sources hardwoods from credible sustainable foresters, and adopts a company-wide reduce and recycle program.




thermofoil styles



thermofoil finishes

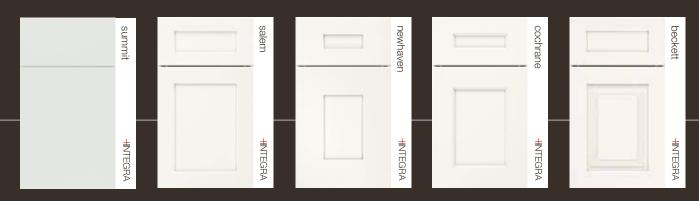


PREMIUM FINISHES •




melamine styles contempra horizontal AURORA AURORA

mdf styles



melamine finishes

STANDARD FINISHES



mdf finishes





- Available on Contempra
- 2 Available on Contempra Horizontal

- Not available on Beckett
- 2 Not available on Beckett and Summit

acrylic style 3D ALUMINUM LOOK EDGE TWO PART LAYERED EDGE

aluminum frame doors



acrylic finishes

STANDARD FINISHES: TWO PART LAYERED-BRUSHED ALUMINUM LOOK EDGE



STANDARD FINISHES: 3D ALUMINUM LOOK EDGE



glass insert options

STANDARD INSERT OPTIONS



METALLIC FINISH INSERT OPTIONS



BACK PAINTED GLASS INSERT OPTIONS



The wonderful versatility of frameless construction in a great variety of options. Kitchen Craft's tradition of construction excellence has always begun with the right materials, hinges that fit the needs of a modern lifestyle and designs that allow for full access. The features associated with our standard cabinet boxes (see below) assure a well constructed cabinet and respect any budget. What's more, several upgrades give you the freedom to add features as desired.

box construction options

Standard Cabinet Box

- European inspired full access frameless cabinet design
- Concealed 110 degree, 6-way adjustable clip-on hinges
- 5/8" thick furniture board cabinet sides
- Easy clean melamine cabinet interiors
- 5/8" thick horizontal crosspiece braces integrate sides to front and back of cabinet
- Full depth adjustable shelves
- 3/16" painted hardboard back

Upgrades

- Plywood* construction option 5/8" plywood-core board replaces 5/8" particleboard-core in all places where melamine is used in standard product line.
 1/4" plywood-core board back.
- Natural maple interior option
- Optional integrated Smart Stop[™] soft-closing hinge for doors
- Optional 170 degree hinge



Furniture Board Sides. Furniture Board Sides. White Melamine Cabinet Interior. Plywood* Sides Natural Melamine Cabinet Interior. Natural Melamine Cabinet Interior. Natural Plywood* Cabinet Interior.			
Furniture Board Sides. Furniture Board Sides. Plywood* Sides White Melamine Cabinet Interior. Natural Melamine Cabinet Interior. Natural Plywood* Cabinet Interior.			
	Furniture Board Sides. White Melamine Cabinet Interior.	Furniture Board Sides. Natural Melamine Cabinet Interior.	Plywood* Sides. Natural Plywood* Cabinet Interior.

cabinet box options	AURORA standard	#NTEGRA standard	#NTEGRA PLYWOOD UPGRADE
5/8" furniture board sides	•	•	
5/8" plywood* sides			•
5/8" furniture board top and bottom	•	•	
5/8" plywood* top and bottom			•
3/16" hardboard back with 5/8" thick mounting strips	•	•	
1/4" plywood* back with 5/8" thick mounting strips			•
5/8" adjustable furniture full depth board shelves	•	•	
5/8" adjustable full depth plywood shelves			•
White melamine cabinet interior	•	•	
Natural melamine cabinet interior	Optional	Optional	
Natural plywood* cabinet interior			•
Fully concealed, six-way adjustable hinge	•	•	•
170° hinge	Upgrade	Upgrade	Upgrade
Smart Stop [™] soft-closing hinge	Upgrade	Upgrade	Upgrade

Form follows function. Enjoy the aesthetic of both—ease of motion, coupled with sleek styling and expert craftsmanship.

With drawer choices to suit every application—choose our clean-lined melamine standard or the warmth of wood, featuring furniture-quality dovetail joinery. Looking for a modern vibe? Our metal drawer affords sleek styling synonymous with frameless cabinetry.

drawer options	-AURORA	HNTEGRA
Melamine Drawer Box	Standard	Optional
Melamine Drawer Box with Smart Stop™ Soft-Closing Mechanism	Upgrade	Optional
Solid Hardwood Dovetail Drawer Box	Upgrade	Standard
Metal Drawer Box	Upgrade	Optional

drawer construction options

Melamine Drawer Box

- 3/4 extension undermount guides
- Upgrade option available for Smart Stop[™] Soft-Closing Guides, Hardwood Dovetail Drawer Box, or Metal Drawer Box drawers














- Furniture-quality dovetail joinery provides a solid and resilient hardwood drawer box
- Full extension drawers allow complete visibility
- Smart Stop[™] Soft-Closing Guides ensure a slow controlled motion that prevents slamming!














- Double-wall metal drawer sides provide a sleek yet durable option for contemporary cabinet styles
- Full extension drawers allow complete visibility
- Smart Stop™ Soft-Closing Guides ensure a slow controlled motion that prevents slamming!











kitchencraft.com

Tools, resources and inspiring image galleries, all designed to make your vision your reality!











Printed on FSC® certified pape

Effective 2/15/16. Supersedes all prior versions. Styles, product availability and construction may vary slightly from those shown in this catalog due to material availability and/or design evolution. Specifications are subject to change without notice. For more details, please see www.kitchencraft.com or contact your designer.

Product photography and illustrations have been reproduced as accurately as printing technologies permit. To ensure highest satisfaction, we strongly recommend you view an actual sample for best color, wood grain and finish representation. © 2016 MasterBrand Cabinets, Inc. All rights reserved. Kitchen Craft is a registered trademark of MBCI.



Kitchen Cabinet Manufacturers Association Environmental Stewardship Program All products impact the environment. For ESP program criteria, visit greencabinetsource.org.